ELEVATIONS















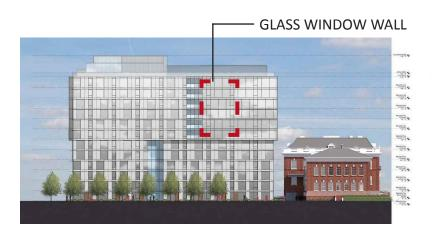


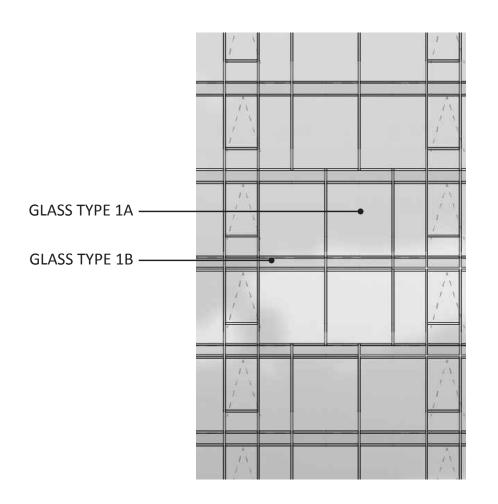




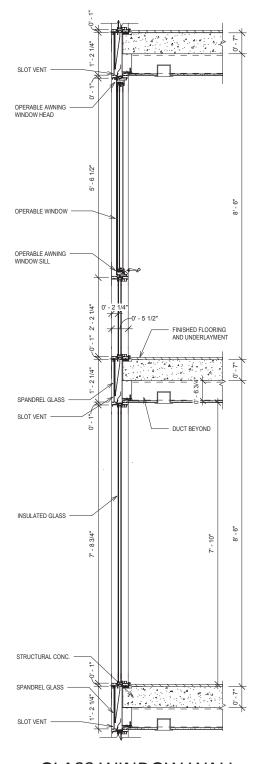




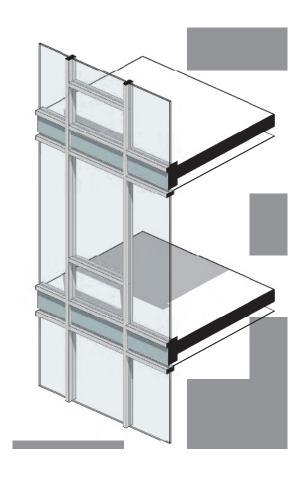




GLASS WINDOW WALL



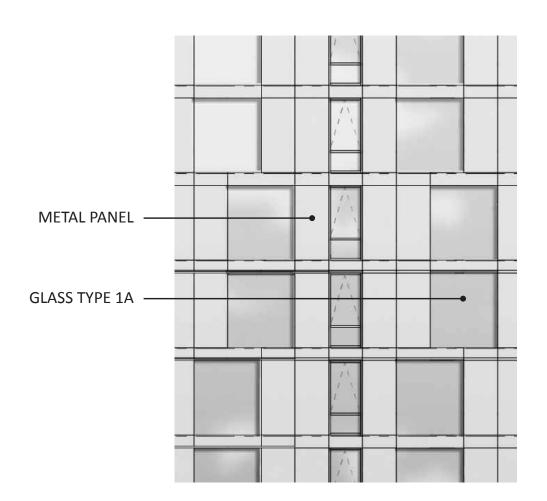
GLASS WINDOW WALL 3/8" = 1'



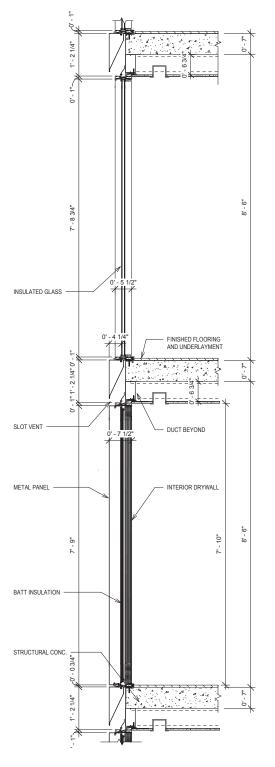
GLASS WINDOW WALL AXON



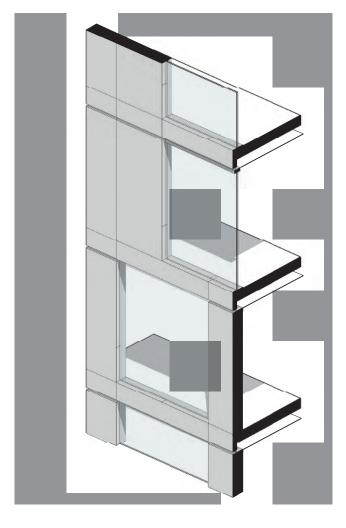




GLASS/METAL WINDOW WALL




GLASS/METAL WINDOW WALL 3/8" = 1'



GLASS/METAL WINDOW WALL AXON







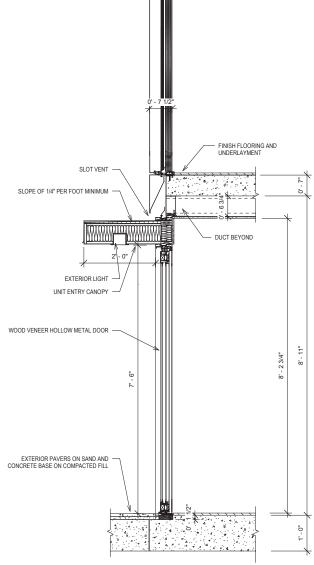
GROUND FLOOR UNIT ENTRY

STRUCTURAL CONC.

SPANDREL GLASS

COMPOSITE METAL SOFFIT

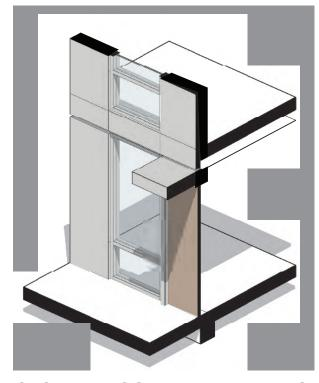
INSULATED GLAZING



GROUND FLOOR UNIT ENTRY 3/8" = 1'




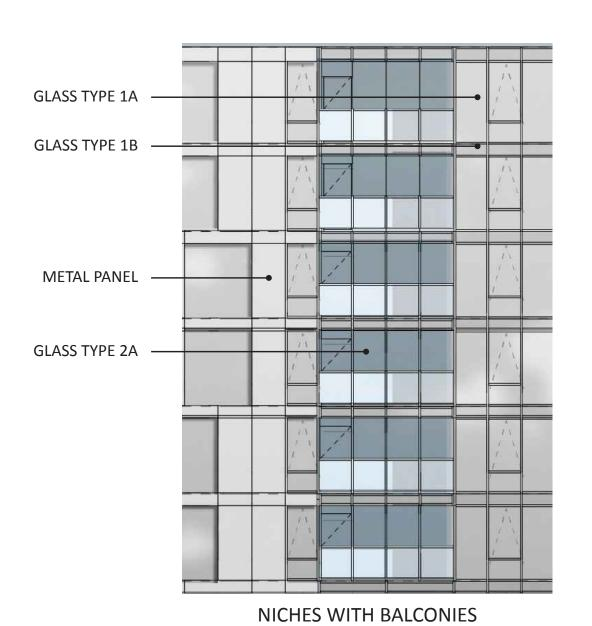
SOFFIT AXON



GROUND FLOOR UNIT ENTRY AXON





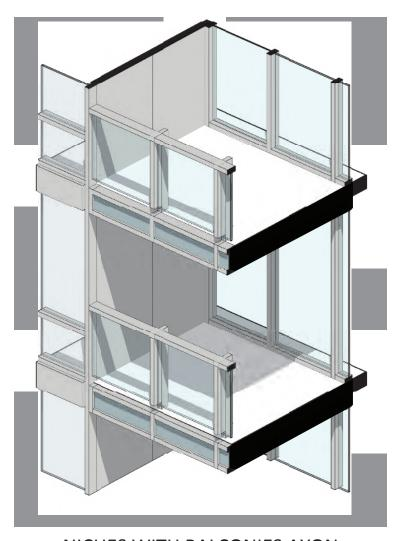


SLOT VENT
BEYOND
COMPOSITE
METAL SOFFIT
METAL PANEL
UNIT BALCONY
DOOR

CONCRETE COATING


SPANDREL GLASS
SPANDREL GLASS
SPANDREL GLASS
SPANDREL GLASS

BALCONY DETAIL 3/8" = 1'



NICHES WITH BALCONIES AXON








PRECEDENT - 22 WEST PRECEDENT - ARRIS

HISTORIC BUILDING












PROPOSED SOUTH ELEVATION

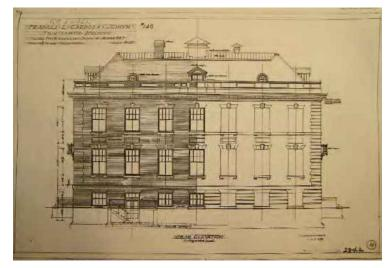


SOUTH ELEVATION (EXISTING CONDITIONS)



SOUTH ELEVATION - ORIGINAL DRAWING (1905)





PROPOSED NORTH ELEVATION

NORTH ELEVATION - ORIGINAL DRAWING (1905)





